Today's Topics



• Assessment Overview from Fall/Winter mClass administration (K-2)

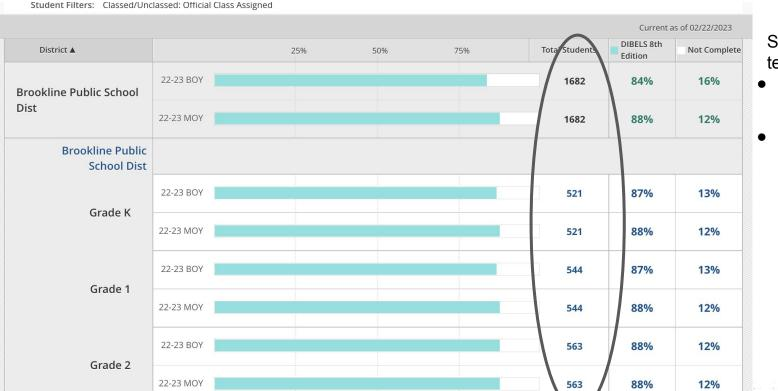
- Provide feedback on <u>Draft Vision/Preamble</u> for Child Study Teams and Response to Intervention
- Provide feedback on Draft "Enrichment" presentation for March 30 School Committee Meeting

Upcoming Dates

March 21 Career Technical Education @ **BHS** Restaurant **April 25** 6-12 Social Studies Review **May 16** Summer Programming June 6 Curricular Portions of the Strategic Plan

PUBLIC SCHOOLS of BROOKLINE **K-2 Literacy Assessment: mClass** March 30, 2023

Goal 2022-2023: Administer mClass PUBLIC SCHOOLS of BROOKLINE



February 28, 2023 Curriculum Sub-Committee

Students are not tested if:

- ELE Level 1 and 2
 - have been diagnosed with specific learning disability and progress is monitored with a different tool

Middle of the Year Assessment

PUBLIC SCHOOLS of **BROOKLINE**



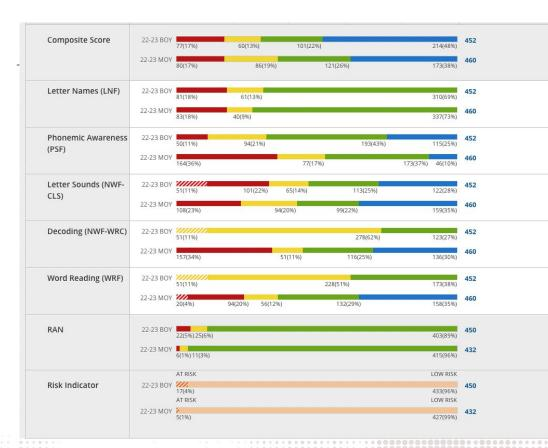
⁺Account	District 🌩	📕 Well Below Benchmark 🍦	📃 Below Benchmark 🍦	📕 At Benchmark 🌻	📕 Above Benchmark 🌩	Total Students		
Srookli	ne Public Scho	ol Dist			Current	as of 02/23/2023		
✓ Grade K		Reference Data (Compare these results against a wider population)						
Brookline Public School Dist		22-23 BOY 77(17%)	60(13%) 1	01(22%)	214(48%	452		
		22-23 NOY 80(17%)	86(19%)	121(26%)	173(38%	460		
🗸 Gra	Grade 1 Reference Data (compare these results against a wider population)							
Bro	okline Public School Dist	22-23 BOY 101(21%)	69(15%)	144(30%)	161(34%	475		
		22-23 MOY 91(19%)	80(17%)	153(32%)	155(32%	479		
🗸 Gra	de 2	Reference Data (Compare these results against a wider population)						
Bro	Brookline Public	22-23 BOY 61(12%) 5	7(11%) 135	(27%)	243(50%	496		
	School Dist	22-23 MOY 67(13%)	57(11%) 129	(26%)	245(50%	498		

Data by Subtest: Word Reading



Brookline Public	22-23 BOY 103(22%)	7	4(16%) 106(22%)	192(40%	475
School Dist	22-23 MOY 99(21%)	58(12%)	138(29%)	184(38%	479
Grade 2	Reference Data (Com	pare these results against	a wider population)		
Brookline Public School Dist	22-23 BOY 59(12%)	43(9%)	144(29%)	226(45%) 24(5%)	496
301001 0130	22-23 MOY 58(12%)	51(10%)	147(30%)	208(41%) 34(7%)	498

Middle of the Year Assessment





7

Data by Subtest:

PUBLIC SCHOOLS of **BROOKLINE**



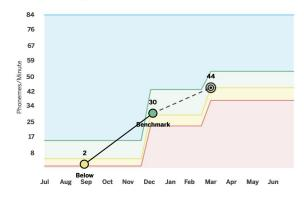
Beginning of Year	Middle of Year	End of Year	Summary			
		Composite	Phonemic Awareness PSF	Letter Sounds NWF-CLS	Decoding NWF-WRC	Word Reading WRF
Class	Well Below	6%	31%	19%	38%	25%
Summary	Benchmark	1 Student	5 Students	3 Students	6 Students	4 Students
16/23	Below	19%	25%	25%	0%	13%
Students Assessed	Benchmark	3 Students	4 Students	4 Students	0 Students	2 Students
7	At	38%	38%	25%	38%	31%
Not Assessed	Benchmark	6 Students	6 Students	4 Students	6 Students	5 Students
O	Above	38%	6%	31%	25%	31%
In Progress	Benchmark	6 Students	1 Student	5 Students	4 Students	5 Students

Phonemic Awareness: Student Level Data



Phonemic Awareness PSF

Benchmark Goal: 44 Qustom Goal Set: 44 Custom Goal Set displays if it is different from Benchmark Goal. Click and drag the cursor to zoom in.



Date	Form	Score
		Goal 29
01/06/2023	MOY	30 Benchmark
		Goal 5
09/28/2022	BOY	2 Below

Feedback

Draft <u>Vision/Preamble</u> for Child Study Teams/Response to Intervention

Case studies

PUBLIC SCHOOLS of **BROOKLINE**



Enrichment in PSB

March 30, 2023

Enrichment per Week

K-2 Art = 1 x 45 min Music = 2 x 45 min P.E. = 2 x 45 min W.L. = 2 x 30 min 3-6 $Art = 1 \times 45 \min$ $Music^* = 2 \times 45 min$ $P.E. = 2 \times 45 \min$ W.L. = 3 x 30 min (3-5) W.L. = $3 \times 45 \min (6)$ *Gr 4-5 = one music, one conservatory & Gr 6 = two conservatory

7-8 Art = 1×45 min P.E. = 2×45 min Health = 2×45 min W.L. = 5×45 min Conservatory (choice) = 2×45 min

Brookline High School

February 28, 2023 Curriculum Sub-Committee

Wide range of offerings

Are available to students within each content area. Out of 22 minimum credits for graduation

English, Mathematics, Science, Social Studies = 13 credits

World Language = 2 credits

CTE, Perf/Visual Arts, Community Service = 3 credits

Health/Fitness = 1 credits

Student Choice = 3 credits