

Edith C. Baker School

School Staff Spring 2017



Report created by Panorama Education



Summary

Topic Description	Results	Compa	Comparison	
District Climate	55 %	48%	Brookline Public Schools	
Educating All Students	71% ▼ 3 since last survey	73%	Brookline Public Schools	
Feedback	14% ▼13 since last survey	27%	Brookline Public Schools	
Professional Learning	31% ▼ 0 since last survey	39%	Brookline Public Schools	
School Climate	75% 4 since last survey	67%	Brookline Public Schools	
School Leadership	43% •2 since last survey	55%	Brookline Public Schools	
Staff-Family Relationships	77% ▲ 2 since last survey	72%	Brookline Public Schools	
Staff-Leadership Relationships	58% ▼4 since last survey	66%	Brookline Public Schools	



Teaching Efficacy

73%

^1

since last survey

68% Brookline Public Schools

69 teacher & staff responses



District Climate

Your average

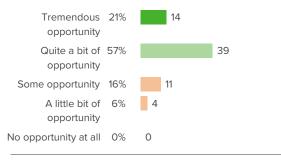
55%

69 responses

District average: 48% Brookline Public Schools

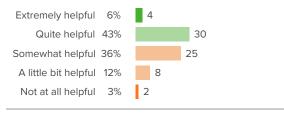
How did teachers & staff respond?

Q.1: To what extent do you have the opportunity to do what you do best every day?



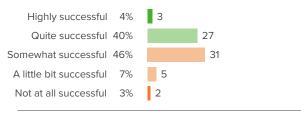
Favorable: 78%

Q.2: How helpful are district leaders in providing the support you need to do your job well?



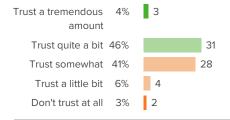
Favorable: 49%

Q.3: How successful are district leaders in communicating important information to staff?



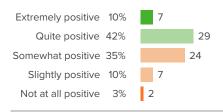
Favorable: 44%

Q.4: To what extent do you trust the district leaders to do what they say they will do?



Favorable: 50%

Q.5: Overall, how positive is the working environment in the district as a whole?



Favorable: **52%**



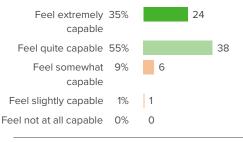
Educating All Students



District average: **73%** Brookline Public Schools

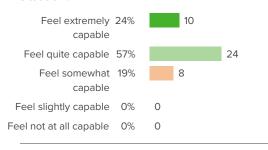
How did teachers & staff respond?

Q.1: To what extent do you feel capable of interacting with students at this school who are from a different racial and/or cultural background from your own?



▲ 0 from last survey Favorable: 90%

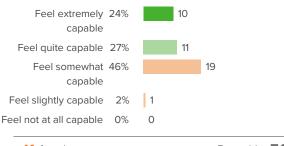
Q.2: When an issue of diversity arises in your class, to what extent do you feel capable of addressing the situation?



▲ 7 from last survey

Favorable: 81%

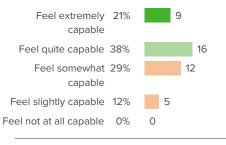
Q.3: To what extent do you feel capable of incorporating material about people from different racial or cultural backgrounds into your curriculum?



▼ 14 from last survey

Favorable: **51%**

Q.4: To what extent do you feel capable of having conversations about race with your students?



▼4 from last survey

Favorable: 60%



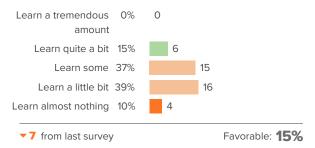
Feedback



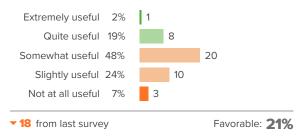
District average: **27%** Brookline Public Schools

How did teachers & staff respond?

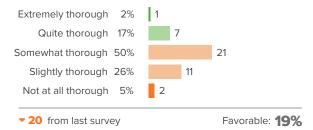
Q.1: How much do you learn from the teacher evaluation processes at your school?



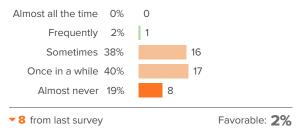
Q.2: How useful do you find the feedback you receive on your teaching?



Q.3: At your school, how thorough is the feedback you receive in covering all aspects of your role as a teacher?



Q.4: How often do you receive feedback on your teaching?





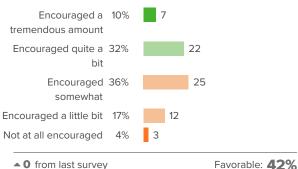
Professional Learning



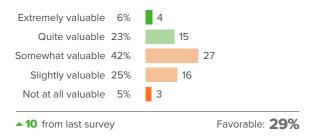
District average: **39%** Brookline Public Schools

How did teachers & staff respond?

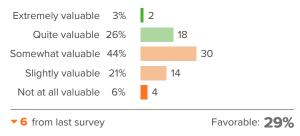
Q.1: At this school, to what extent are your ideas and suggestions for improvement encouraged?



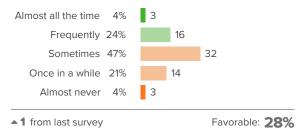
Q.2: How valuable are the professional development opportunities that are organized by this school (or, for BHS teachers, department)?



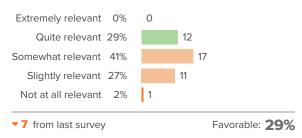
Q.3: How valuable are the professional development opportunities that are organized by district staff?



Q.4: How often do your professional development opportunities help you explore new ideas?



Q.5: How relevant have your professional development opportunities been to the content that you teach?





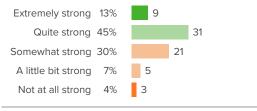
School Climate

75% Change
4

District average: **67%** Brookline Public Schools

How did teachers & staff respond?

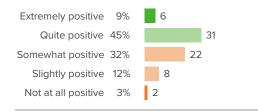
Q.1: To what extent does this school have a strong sense of community?



▼ 1 from last survey

Favorable: 58%

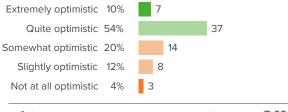
Q.2: Overall, how positive is the working environment at this school?



▲ 3 from last survey

Favorable: **54%**

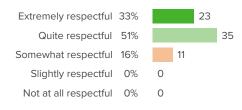
Q.3: How optimistic are you that this school will continue to improve?



▲ 4 from last survey

Favorable: **64%**

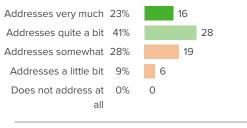
Q.4: How respectful are the relationships between staff and students at this school?



▼8 from last survey

Favorable: 84%

Q.5: How well does this school address matters related to students' socioeconomic status?



▲ 10 from last survey

Favorable: 64%

Q.6: How well does this school address matters related to students' race/ethnicity?

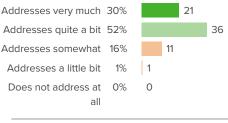


▲ 26 from last survey

Favorable: **86%**



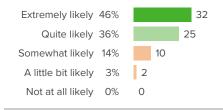
Q.7: How well does this school address matters related to students' disabilities?



▲ 2 from last survey

Favorable: 83%

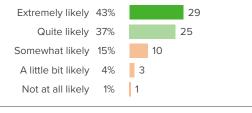
Q.8: If a friend or colleague were looking for a school to send their children, how likely would you be to recommend this school to them?



▼ 1 from last survey

Favorable: 83%

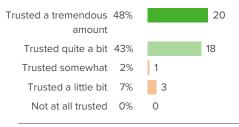
Q.9: If a friend or colleague were looking for a teaching job, how likely would you be to recommend this school to them?



▼ 1 from last survey

Favorable: **79%**

Q.10: To what extent are teachers at this school trusted to teach in the way they think is best?



▲ 10 from last survey

Favorable: 90%



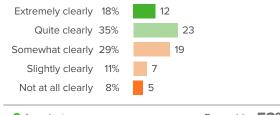
School Leadership

Your average	Change
43%	^2
69 responses	

District average: **55%** Brookline Public Schools

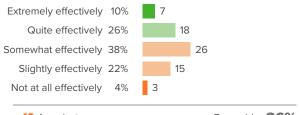
How did teachers & staff respond?

Q.1: How clearly do school leaders identify their goals for this school?



▲8 from last survey Favorable: **53%**

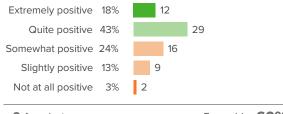
Q.2: How effectively do school leaders communicate important information to staff?



▼ 10 from last survey

Favorable: 36%

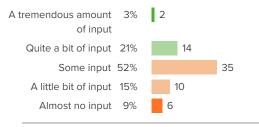
Q.3: How positive is the tone that school leaders set for the culture of the school?



▲ 2 from last survey

Favorable: 60%

Q.4: When the school (or, for BHS teachers, department) makes important decisions, how much input do staff members have?



▲8 from last survey

Favorable: 24%



Staff-Family Relationships

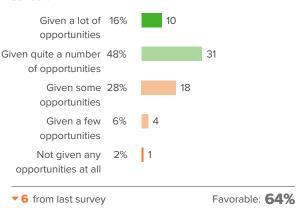
Your average Change
77%

69 responses

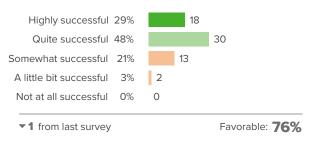
District average: **72%** Brookline Public Schools

How did teachers & staff respond?

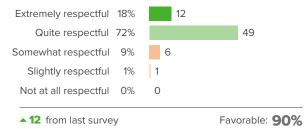
Q.1: To what extent are parents/guardians given opportunities to be meaningfully involved at this school?



Q.2: How successful is this school in communicating with students' families?



Q.3: At this school, how respectful are the parents towards you?



Page 11 of 15 | This report was created on Tuesday, September 12, 2017



Staff-Leadership Relationships

Your average	Change
58 %	-4
69 responses	

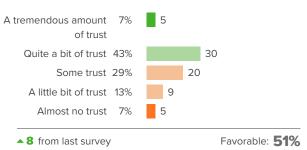
District average: **66%** Brookline Public Schools

How did teachers & staff respond?

Q.1: How respectful are this school's leaders towards you?



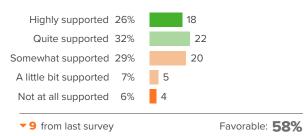
Q.2: How much trust exists between school leaders and staff?



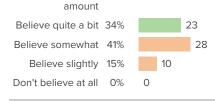
Q.4: To what extent do you believe this school's

leaders will do what they say they will do?

Q.3: To what extent do you feel supported by this school's leaders?



Believe quite a bit 34% 23



▼ 9 from last survey

Believe a tremendous 10%

Favorable: 44%



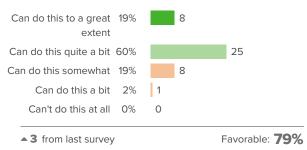
Teaching Efficacy



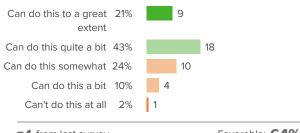
District average: **68%** Brookline Public Schools

How did teachers & staff respond?

Q.1: To what extent do you feel you can meet the learning needs of students with disabilities?



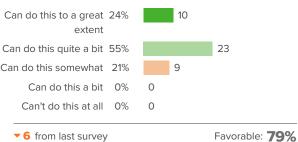
Q.2: To what extent do you feel you can move through material at a pace that works well for each of your students?



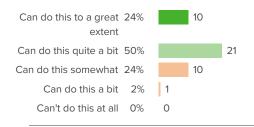
▼ 1 from last survey

Favorable: 64%

Q.3: To what extent do you feel you can manage particularly disruptive classes?



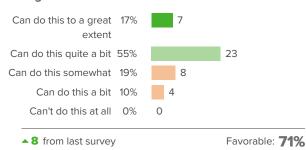
Q.4: To what extent do you feel you can engage students who are not motivated?



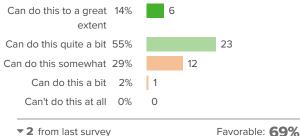
▲1 from last survey

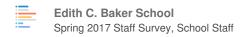
Favorable: 74%

Q.5: To what extent do you feel you can meet the learning needs of students whose first language is not **English?**



Q.6: To what extent do you feel you can meet the learning needs of your most advanced students?







Other questions

How did teachers & staff respond?

