

Heath School

School Staff Spring 2017



Report created by Panorama Education



Summary

Topic Description	Results	Compa	Comparison	
District Climate	56%	48%	Brookline Public Schools	
Educating All Students	64% • 12	73%	Brookline Public Schools	
Feedback	26% ▼3 since last survey	27%	Brookline Public Schools	
Professional Learning	57% 4 since last survey	39%	Brookline Public Schools	
School Climate	76% ▲3 since last survey	67%	Brookline Public Schools	
School Leadership	79% △6 since last survey	55%	Brookline Public Schools	
Staff-Family Relationships	77% ▼7 since last survey	72%	Brookline Public Schools	
Staff-Leadership Relationships	89% ▲ 0 since last survey	66%	Brookline Public Schools	



Teaching Efficacy

71%

since last survey

68%

Brookline Public Schools

36 teacher & staff responses



District Climate

Your average

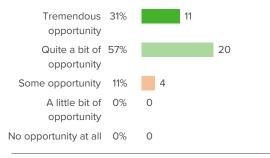
56%

36 responses

District average: 48% Brookline Public Schools

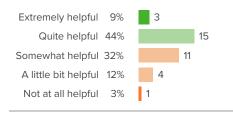
How did teachers & staff respond?

Q.1: To what extent do you have the opportunity to do what you do best every day?



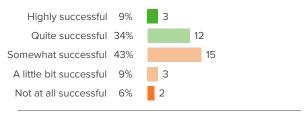
Favorable: 89%

Q.2: How helpful are district leaders in providing the support you need to do your job well?



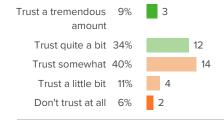
Favorable: 53%

Q.3: How successful are district leaders in communicating important information to staff?



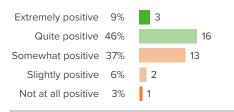
Favorable: 43%

Q.4: To what extent do you trust the district leaders to do what they say they will do?



Favorable: 43%

Q.5: Overall, how positive is the working environment in the district as a whole?



Favorable: **54%**



Educating All Students

Your average Change

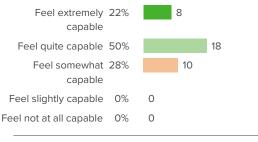
64%

36 responses

District average: **73%** Brookline Public Schools

How did teachers & staff respond?

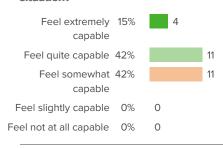
Q.1: To what extent do you feel capable of interacting with students at this school who are from a different racial and/or cultural background from your own?



▼ 21 from last survey

Favorable: 72%

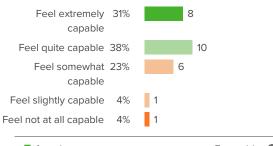
Q.2: When an issue of diversity arises in your class, to what extent do you feel capable of addressing the situation?



▼ 21 from last survey

Favorable: 58%

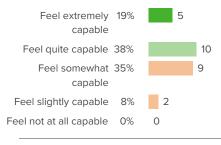
Q.3: To what extent do you feel capable of incorporating material about people from different racial or cultural backgrounds into your curriculum?



▲ 7 from last survey

Favorable: **69%**

Q.4: To what extent do you feel capable of having conversations about race with your students?



▼ 11 from last survey

Favorable: 58%

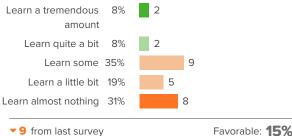


Feedback

Your average	Change
26%	▼ 3
36 responses	

How did teachers & staff respond?

Q.1: How much do you learn from the teacher evaluation processes at your school?



Favorable: 15%

Q.2: How useful do you find the feedback you receive on your teaching?

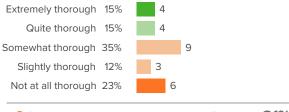
27% Brookline Public Schools



▼4 from last survey

District average:

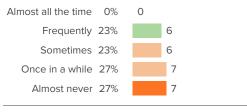
Q.3: At your school, how thorough is the feedback you receive in covering all aspects of your role as a teacher?



▼8 from last survey

Favorable: 31%

Q.4: How often do you receive feedback on your teaching?



▲ 9 from last survey

Favorable: 23%



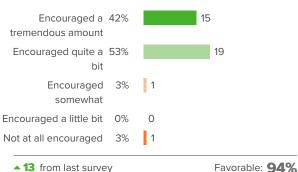
Professional Learning



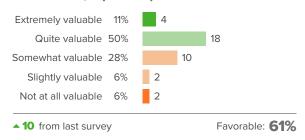
District average: **39%** Brookline Public Schools

How did teachers & staff respond?

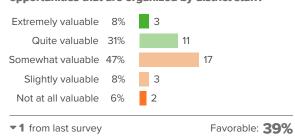
Q.1: At this school, to what extent are your ideas and suggestions for improvement encouraged?



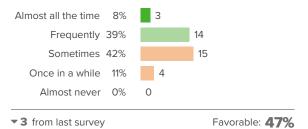
Q.2: How valuable are the professional development opportunities that are organized by this school (or, for BHS teachers, department)?



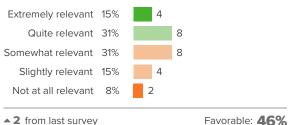
Q.3: How valuable are the professional development opportunities that are organized by district staff?



Q.4: How often do your professional development opportunities help you explore new ideas?



Q.5: How relevant have your professional development opportunities been to the content that you teach?



Favorable: 46%



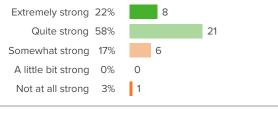
School Climate



District average: **67%** Brookline Public Schools

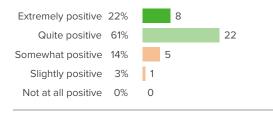
How did teachers & staff respond?

Q.1: To what extent does this school have a strong sense of community?



▲ 7 from last survey Favorable: 81%

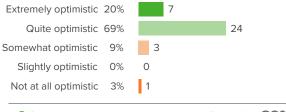
Q.2: Overall, how positive is the working environment at this school?



▲ 6 from last survey

Favorable: 83%

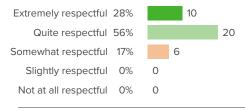
Q.3: How optimistic are you that this school will continue to improve?



▲ 8 from last survey

Favorable: 89%

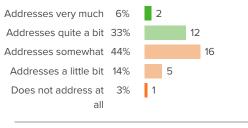
Q.4: How respectful are the relationships between staff and students at this school?



▼5 from last survey

Favorable: 83%

Q.5: How well does this school address matters related to students' socioeconomic status?



▼3 from last survey

Favorable: 39%

Q.6: How well does this school address matters related to students' race/ethnicity?

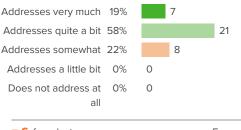


▲ 9 from last survey

Favorable: **53%**



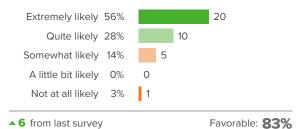
Q.7: How well does this school address matters related to students' disabilities?



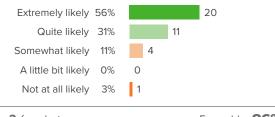
▼ 6 from last survey

Favorable: 78%

Q.8: If a friend or colleague were looking for a school to send their children, how likely would you be to recommend this school to them?



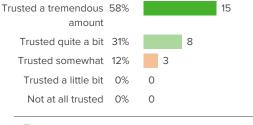
Q.9: If a friend or colleague were looking for a teaching job, how likely would you be to recommend this school to them?



▲2 from last survey

Favorable: **86%**

Q.10: To what extent are teachers at this school trusted to teach in the way they think is best?



▲ 5 from last survey

Favorable: 88%



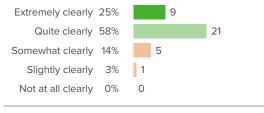
School Leadership



District average: **55%** Brookline Public Schools

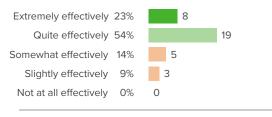
How did teachers & staff respond?

Q.1: How clearly do school leaders identify their goals for this school?



▲ 16 from last survey Favorable: 83%

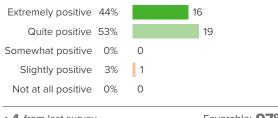
Q.2: How effectively do school leaders communicate important information to staff?



▼2 from last survey

Favorable: 77%

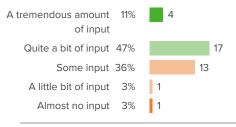
Q.3: How positive is the tone that school leaders set for the culture of the school?



▲ **4** from last survey

Favorable: 97%

Q.4: When the school (or, for BHS teachers, department) makes important decisions, how much input do staff members have?



▲ 7 from last survey

Favorable: **58%**



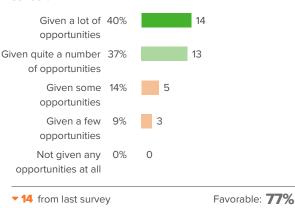
Staff-Family Relationships



District average: **72%** Brookline Public Schools

How did teachers & staff respond?

Q.1: To what extent are parents/guardians given opportunities to be meaningfully involved at this school?



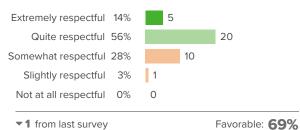
with students' families? Highly successful 31% 11 Quite successful 56% 20 Somewhat successful 11% 4 A little bit successful 3% 1

Q.2: How successful is this school in communicating

Not at all successful 0% 0

The successful of th

Q.3: At this school, how respectful are the parents towards you?





Staff-Leadership Relationships



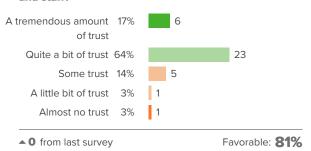
District average: **66%** Brookline Public Schools

How did teachers & staff respond?

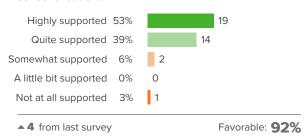
Q.1: How respectful are this school's leaders towards you?



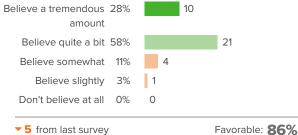
Q.2: How much trust exists between school leaders and staff?



Q.3: To what extent do you feel supported by this school's leaders?



Q.4: To what extent do you believe this school's leaders will do what they say they will do?





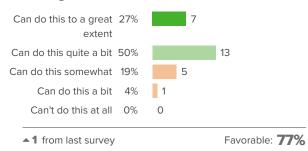
Teaching Efficacy



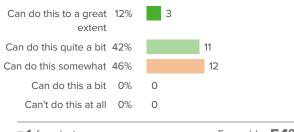
District average: **68%** Brookline Public Schools

How did teachers & staff respond?

Q.1: To what extent do you feel you can meet the learning needs of students with disabilities?



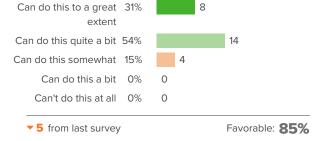
Q.2: To what extent do you feel you can move through material at a pace that works well for each of your students?



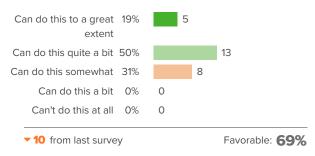
▼ 1 from last survey

Favorable: 54%

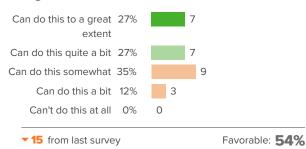
Q.3: To what extent do you feel you can manage particularly disruptive classes?



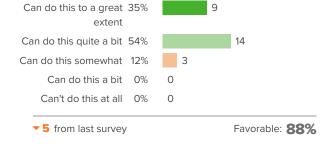
Q.4: To what extent do you feel you can engage students who are not motivated?



Q.5: To what extent do you feel you can meet the learning needs of students whose first language is not English?



Q.6: To what extent do you feel you can meet the learning needs of your most advanced students?







Other questions

How did teachers & staff respond?		

