

William H. Lincoln School

School Staff Spring 2017



Report created by Panorama Education







Topic Description	Results	Compa	Comparison	
District Climate	55%	48%	Brookline Public Schools	
Educating All Students	79%	73%	Brookline Public Schools	
	since last survey			
Feedback	29% - 27 since last survey	27%	Brookline Public Schools	
Professional Learning	42% •7 since last survey	39%	Brookline Public Schools	
School Climate	56% • 23 since last survey	67 %	Brookline Public Schools	
School Leadership	44% • 41 since last survey	55%	Brookline Public Schools	
Staff-Family Relationships	68% • 15 since last survey	72%	Brookline Public Schools	
Staff-Leadership Relationships	67% • 26 since last survey	66%	Brookline Public Schools	





Teaching Efficacy

73%

68% Brookline Public Schools

▼ 5 since last survey

63 teacher & staff responses

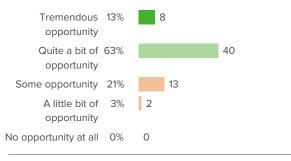




Your average 55% 63 responses Brookline Public Schools

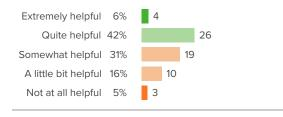
How did teachers & staff respond?

Q.1: To what extent do you have the opportunity to do what you do best every day?



Favorable: 76%

Q.2: How helpful are district leaders in providing the support you need to do your job well?



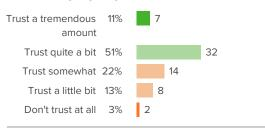
Favorable: 48%

Q.3: How successful are district leaders in communicating important information to staff?



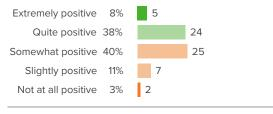
Favorable: 43%

Q.4: To what extent do you trust the district leaders to do what they say they will do?



Favorable: 62%


Q.5: Overall, how positive is the working environment in the district as a whole?



Favorable: 46%

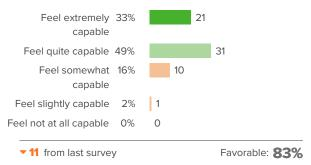


Educating All Students

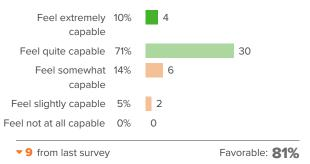


How did teachers & staff respond?

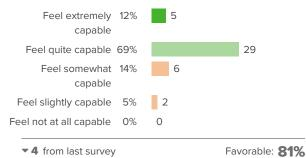
Q.1: To what extent do you feel capable of interacting with students at this school who are from a different racial and/or cultural background from your own?



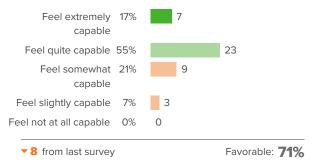
Q.2: When an issue of diversity arises in your class, to what extent do you feel capable of addressing the situation?



Q.3: To what extent do you feel capable of incorporating material about people from different racial or cultural backgrounds into your curriculum?

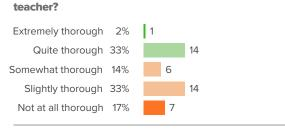


Q.4: To what extent do you feel capable of having conversations about race with your students?



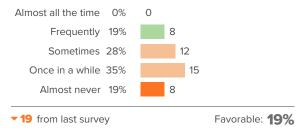


Feedback Your average Change 29% District average: 27% Brookline Public Schools 63 responses How did teachers & staff respond? Q.1: How much do you learn from the teacher Q.2: How useful do you find the feedback you receive evaluation processes at your school? on your teaching? Learn a tremendous 2% Extremely useful 2% 1 1 amount Quite useful 37% 15 Learn quite a bit 19% 8 Somewhat useful 27% 11 Learn some 31% 13 Slightly useful 24% 10 Learn a little bit 33% 14 Not at all useful 10% 4 Learn almost nothing 14% 6 ▼ 31 from last survey Favorable: 39% ▼ 34 from last survey Favorable: 21% Q.3: At your school, how thorough is the feedback you Q.4: How often do you receive feedback on your receive in covering all aspects of your role as a teaching?




24 from last survey

Favorable: 36%



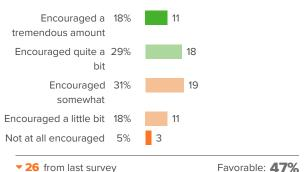


Professional Learning

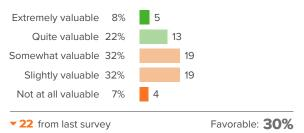


How did teachers & staff respond?

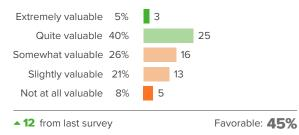
Q.1: At this school, to what extent are your ideas and suggestions for improvement encouraged?



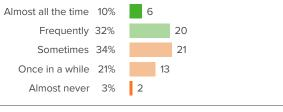
Q.2: How valuable are the professional development opportunities that are organized by this school (or, for BHS teachers, department)?



Q.3: How valuable are the professional development opportunities that are organized by district staff?



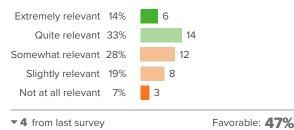
Q.4: How often do your professional development opportunities help you explore new ideas?



▲ 3 from last survey


Favorable: 42%

Q.5: How relevant have your professional development opportunities been to the content that you teach?



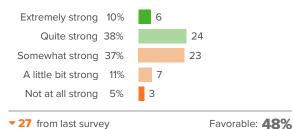


School Climate

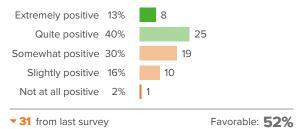


How did teachers & staff respond?

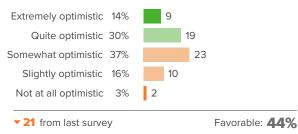
Q.1: To what extent does this school have a strong sense of community?



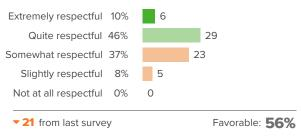
Q.2: Overall, how positive is the working environment at this school?



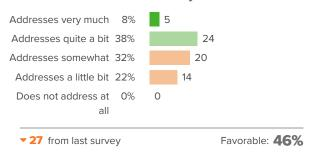
Q.3: How optimistic are you that this school will continue to improve?



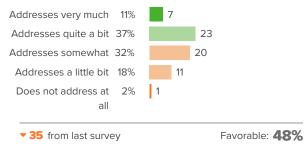
Q.4: How respectful are the relationships between staff and students at this school?



Q.6: How well does this school address matters related to students' race/ethnicity?

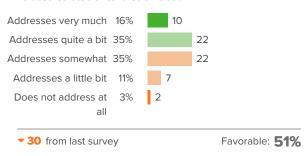


Q.5: How well does this school address matters related to students' socioeconomic status?





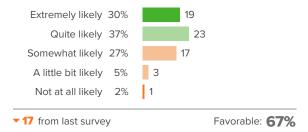
Q.7: How well does this school address matters related to students' disabilities?



Q.9: If a friend or colleague were looking for a

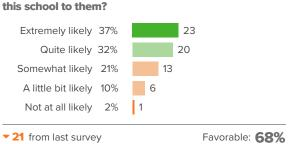
teaching job, how likely would you be to recommend

Q.8: If a friend or colleague were looking for a school to send their children, how likely would you be to recommend this school to them?



Q.10: To what extent are teachers at this school trusted to teach in the way they think is best?

5%



Trusted a tremendous 28% 12 amount Trusted quite a bit 56% 24 Trusted somewhat 12% 5

2

0

◄ 4 from last survey


Trusted a little bit

Not at all trusted 0%

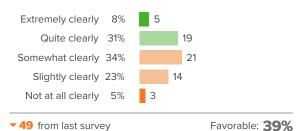
Favorable: 84%



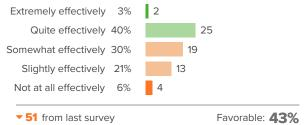
School Leadership



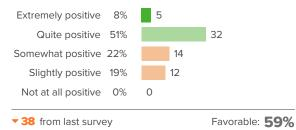
Q.1: How clearly do school leaders identify their goals for this school?



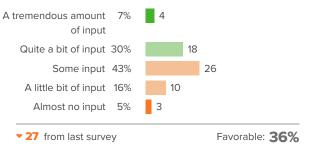
Q.2: How effectively do school leaders communicate important information to staff?



Q.3: How positive is the tone that school leaders set for the culture of the school?



Q.4: When the school (or, for BHS teachers, department) makes important decisions, how much input do staff members have?

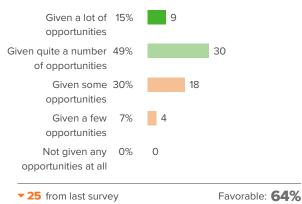




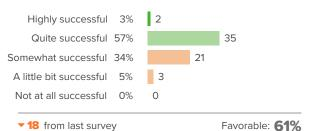
Staff-Family Relationships



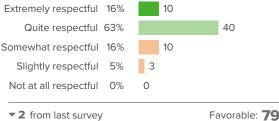
Q.1: To what extent are parents/guardians given opportunities to be meaningfully involved at this school?



Q.2: How successful is this school in communicating with students' families?



Q.3: At this school, how respectful are the parents towards you?



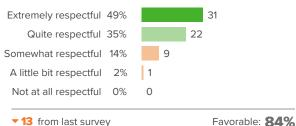
Favorable: 79%



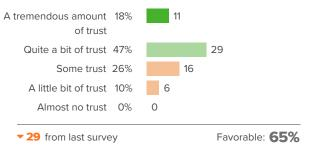
Staff-Leadership Relationships



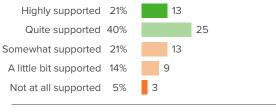
Q.1: How respectful are this school's leaders towards you?







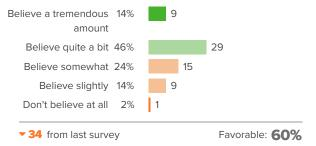
Q.3: To what extent do you feel supported by this school's leaders?



▼ 29 from last survey


Favorable: 60%

Q.4: To what extent do you believe this school's leaders will do what they say they will do?



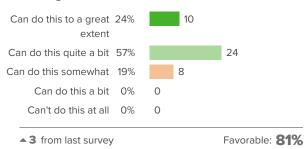


Teaching Efficacy

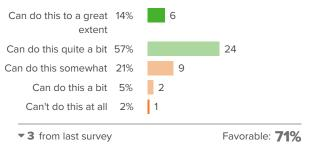


How did teachers & staff respond?

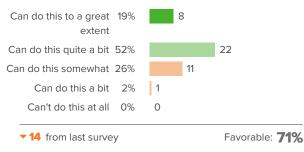
Q.1: To what extent do you feel you can meet the learning needs of students with disabilities?



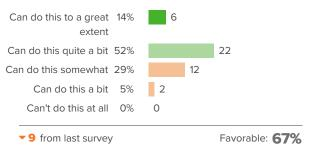
Q.2: To what extent do you feel you can move through material at a pace that works well for each of your students?



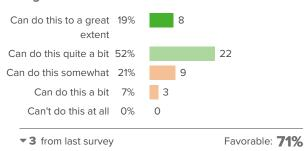
Q.3: To what extent do you feel you can manage particularly disruptive classes?



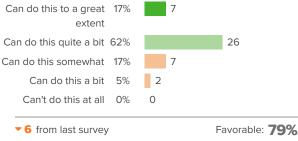
Q.4: To what extent do you feel you can engage students who are not motivated?



Q.5: To what extent do you feel you can meet the learning needs of students whose first language is not English?



Q.6: To what extent do you feel you can meet the learning needs of your most advanced students?







Other questions

How did teachers & staff respond?



