

John D. Runkle School

School Staff Spring 2017



Report created by Panorama Education





Summary

Topic Description	Results	Compa	Comparison	
District Climate	31%	48%	Brookline Public Schools	
Educating All Students	80% 13 since last survey	73%	Brookline Public Schools	
Feedback	27% 7 since last survey	27%	Brookline Public Schools	
Professional Learning	40% ▼ 0 since last survey	39%	Brookline Public Schools	
School Climate	73% • 3 since last survey	67%	Brookline Public Schools	
School Leadership	62% 1 since last survey	55%	Brookline Public Schools	
Staff-Family Relationships	80% •1 since last survey	72 %	Brookline Public Schools	
Staff-Leadership Relationships	71% ▼1 since last survey	66%	Brookline Public Schools	



Teaching Efficacy

69%

4

since last survey

68% Brookline Public Schools

56 teacher & staff responses



District Climate

Your average

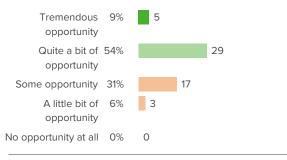
31%

56 responses

District average: 48% Brookline Public Schools

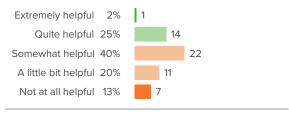
How did teachers & staff respond?

$\mathbb{Q}.1$: To what extent do you have the opportunity to do what you do best every day?



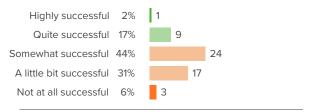
Favorable: 63%

Q.2: How helpful are district leaders in providing the support you need to do your job well?



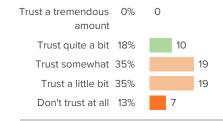
Favorable: 27%

Q.3: How successful are district leaders in communicating important information to staff?



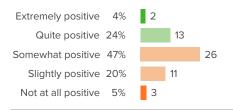
Favorable: 19%

$\mathbb{Q}.4{:}$ To what extent do you trust the district leaders to do what they say they will do?



Favorable: 18%

Q.5: Overall, how positive is the working environment in the district as a whole?



Favorable: 27%



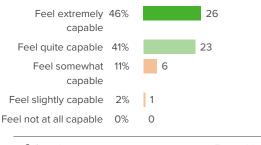
Educating All Students



District average: **73%** Brookline Public Schools

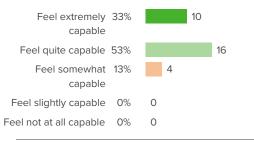
How did teachers & staff respond?

Q.1: To what extent do you feel capable of interacting with students at this school who are from a different racial and/or cultural background from your own?



▼ 4 from last survey Favorable: 88%

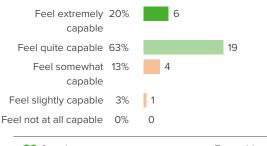
Q.2: When an issue of diversity arises in your class, to what extent do you feel capable of addressing the situation?



▲ 8 from last survey

Favorable: 87%

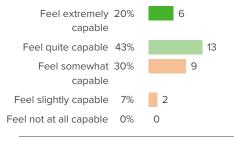
Q.3: To what extent do you feel capable of incorporating material about people from different racial or cultural backgrounds into your curriculum?



▲ 30 from last survey

Favorable: **83%**

Q.4: To what extent do you feel capable of having conversations about race with your students?

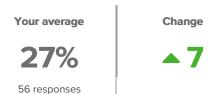


▲ 18 from last survey

Favorable: 63%



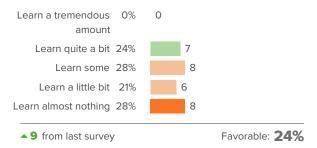
Feedback



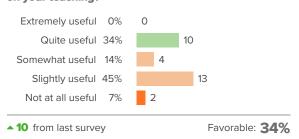
District average: **27%** Brookline Public Schools

How did teachers & staff respond?

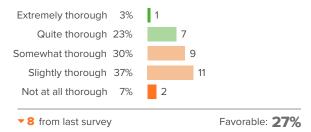
Q.1: How much do you learn from the teacher evaluation processes at your school?



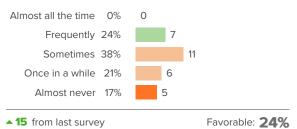
Q.2: How useful do you find the feedback you receive on your teaching?



Q.3: At your school, how thorough is the feedback you receive in covering all aspects of your role as a teacher?



Q.4: How often do you receive feedback on your teaching?





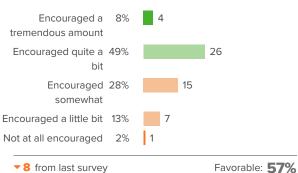
Professional Learning



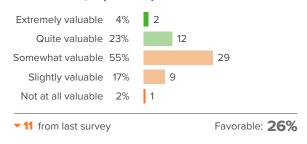
District average: **39%** Brookline Public Schools

How did teachers & staff respond?

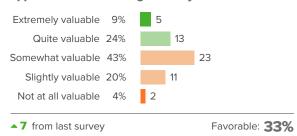
Q.1: At this school, to what extent are your ideas and suggestions for improvement encouraged?



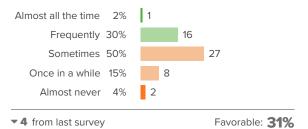
Q.2: How valuable are the professional development opportunities that are organized by this school (or, for BHS teachers, department)?



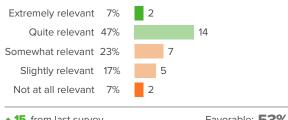
Q.3: How valuable are the professional development opportunities that are organized by district staff?



Q.4: How often do your professional development opportunities help you explore new ideas?



Q.5: How relevant have your professional development opportunities been to the content that you teach?



▲ 15 from last survey

Favorable: 53%



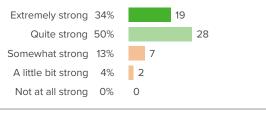
School Climate



District average: **67%** Brookline Public Schools

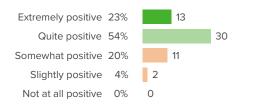
How did teachers & staff respond?

Q.1: To what extent does this school have a strong sense of community?



▲ 6 from last survey Favorable: **84%**

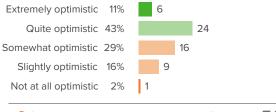
Q.2: Overall, how positive is the working environment at this school?



▲ 4 from last survey

Favorable: 77%

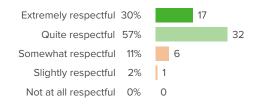
Q.3: How optimistic are you that this school will continue to improve?



▼ 9 from last survey

Favorable: **54%**

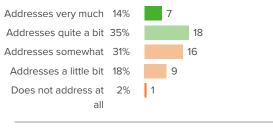
Q.4: How respectful are the relationships between staff and students at this school?



▲ 16 from last survey

Favorable: 88%

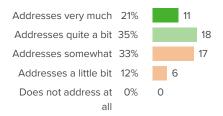
Q.5: How well does this school address matters related to students' socioeconomic status?



▲1 from last survey

Favorable: 49%

Q.6: How well does this school address matters related to students' race/ethnicity?

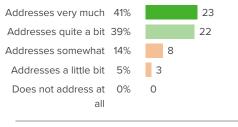


▲ 7 from last survey

Favorable: **56%**



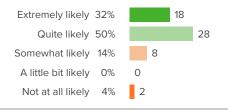
Q.7: How well does this school address matters related to students' disabilities?



▲ 6 from last survey

Favorable: 80%

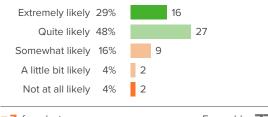
Q.8: If a friend or colleague were looking for a school to send their children, how likely would you be to recommend this school to them?



▼2 from last survey

Favorable: 82%

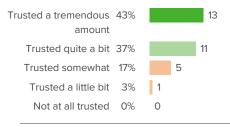
Q.9: If a friend or colleague were looking for a teaching job, how likely would you be to recommend this school to them?



7 from last survey

Favorable: 77%

Q.10: To what extent are teachers at this school trusted to teach in the way they think is best?



▲ 4 from last survey

Favorable: 80%



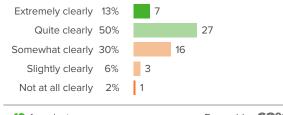
School Leadership

Your average	Change
62 %	_1
56 responses	

District average: **55%** Brookline Public Schools

How did teachers & staff respond?

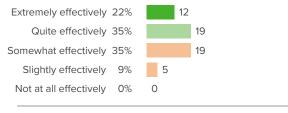
Q.1: How clearly do school leaders identify their goals for this school?



▲ 10 from last survey

Favorable: 63%

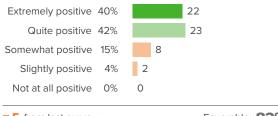
Q.2: How effectively do school leaders communicate important information to staff?



▼ 15 from last survey

Favorable: 56%

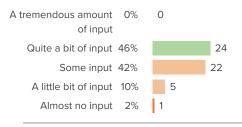
Q.3: How positive is the tone that school leaders set for the culture of the school?



▼5 from last survey

Favorable: 82%

Q.4: When the school (or, for BHS teachers, department) makes important decisions, how much input do staff members have?



▲ 12 from last survey

Favorable: 46%



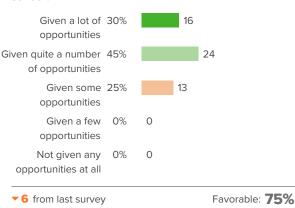
Staff-Family Relationships

Your average	Change
80%	▲1
56 responses	

District average: **72%** Brookline Public Schools

How did teachers & staff respond?

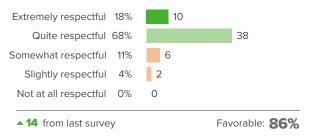
Q.1: To what extent are parents/guardians given opportunities to be meaningfully involved at this school?



Q.2: How successful is this school in communicating with students' families?



Q.3: At this school, how respectful are the parents towards you?





Staff-Leadership Relationships



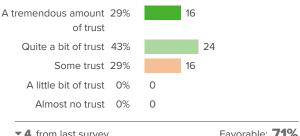
District average: **66%** Brookline Public Schools

How did teachers & staff respond?

Q.1: How respectful are this school's leaders towards you?



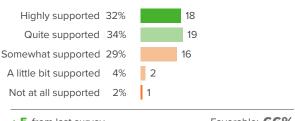
Q.2: How much trust exists between school leaders and staff?



▼4 from last survey

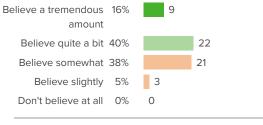
Favorable: 71%

Q.3: To what extent do you feel supported by this school's leaders?



▲ 5 from last survey Favorable: 66%

Q.4: To what extent do you believe this school's leaders will do what they say they will do?



▼ 10 from last survey

Favorable: 56%



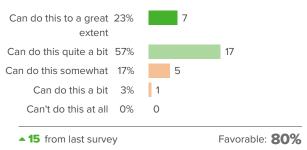
Teaching Efficacy



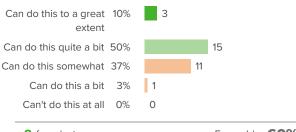
District average: **68%** Brookline Public Schools

How did teachers & staff respond?

Q.1: To what extent do you feel you can meet the learning needs of students with disabilities?



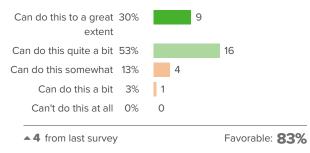
Q.2: To what extent do you feel you can move through material at a pace that works well for each of your students?



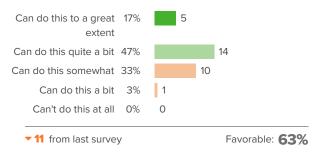
▲ 8 from last survey

Favorable: 60%

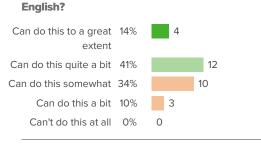
Q.3: To what extent do you feel you can manage particularly disruptive classes?



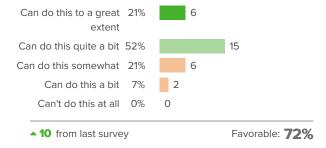
Q.4: To what extent do you feel you can engage students who are not motivated?



Q.5: To what extent do you feel you can meet the learning needs of students whose first language is not



Q.6: To what extent do you feel you can meet the learning needs of your most advanced students?



▼1 from last survey Favorable: **55%**





Other questions

How did teachers & staff respond?

